

### **ACADEMIC CALENDAR**

#### **FALL 2020**

Dates: August 7<sup>th</sup> – December 5<sup>th</sup> Application extended deadline: July 6<sup>th</sup> 2020

F	<b>T</b>
Friday, August 7	Arrival date
Monday, August 10	Campus Tour/Distribution of SIM card for cell phone
Monday, August 10 to August 14	Spanish class 2pm – 5pm
Tuesday, August 11	Galápagos Semester Program Orientation
Wednesday, August 12	Tiputini Orientation
Thursday, August 13	Quito City Tour *
Friday, August 14	International Students Orientation*
Monday, August 17	Module 1 starts
Tuesday, August 25	Last day of course change (modules 2, 3, 4) with no fees
Monday, September 7	Module 2 starts
Sunday, September 13	All students travel to Galápagos
Monday, September 28	Module 3 starts
Monday, October 19 to October 25	Mid-semester break
Monday, October 26	Module 4 starts
Friday, November 13	All students travel to Quito
Monday, November 16	Module 5 starts
Friday, December 4	Last day of class
Saturday, December 5	End of the Program, farewell lunch and recommended
	Departure date

<sup>\*</sup>Subject to change



### **ACADEMIC CALENDAR**

#### **SPRING 2021**

Dates: January 8<sup>th</sup> - May 8th 2020 Application deadline: October 25<sup>th</sup> 2020

Friday, November 27	Last day of class registration with no fees
Monday, November 30	Late registration fee \$50 (first time registration)
Friday, January 8	Arrival date
Monday, January 11	Campus Tour/Distribution of SIM card for cell phone
Monday, January 11 to Friday, January 15	Spanish class
Tuesday, January 12	Galápagos Semester Program orientation
Wednesday, January 13	Tiputini orientation*
Thursday, January 14	Quito City Tour*
Friday, January 15	International Students Orientation*
Monday, January 18	Module 1 starts
Thursday, January 21	Last day of course change (modules 2, 3, 4) with no fees
Monday, February 8	Module 2 starts
Sunday, February 14	All students travel to Galápagos
Monday, March 1st	Module 3 starts
Monday, March 22 to Friday, 26	Mid-semester break
Monday, March 29	Module 4 starts
Friday, April 16	All students travel to Quito
Monday, April 19	Module 5 starts
Friday, May 7	Last day of class
Saturday, May 8	End of the Program, farewell lunch and recommended departure date

<sup>\*</sup>Subject to change



### Galápagos Application Guidelines

# Online application

#### **Program Information**

On the "Personal Information" page all boxes with **a red** \* must be filled out. However, the first 6 boxes are mandatory to fill out in order to proceed with the application process – First Name, Last Name, Full Name, University & Personal Emails and Date of Birth. Otherwise, none of the information you enter on any of the pages of the application will be stored, and when you log in next time, you will find an empty page. Don't forget to click on "Save". Don't write any special characters like commas, apostrophes or even an empty space after your name and last name when filling out the online application. If your last name includes an apostrophe, for example O'Connell, you should write OConnell. This will help avoid problems with the system.

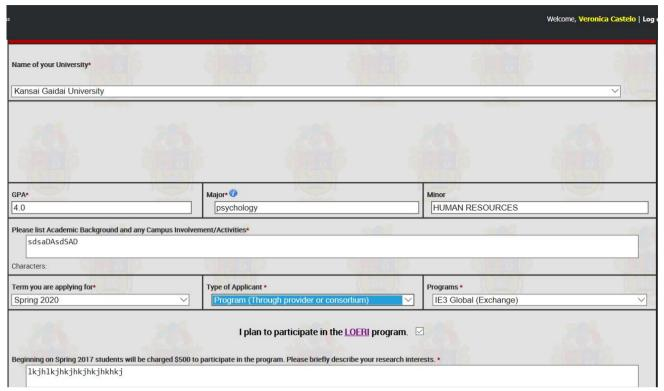


On the "Academic Information" page, in the "Academic Background" box, please indicate <u>any</u> campus involvement activities.

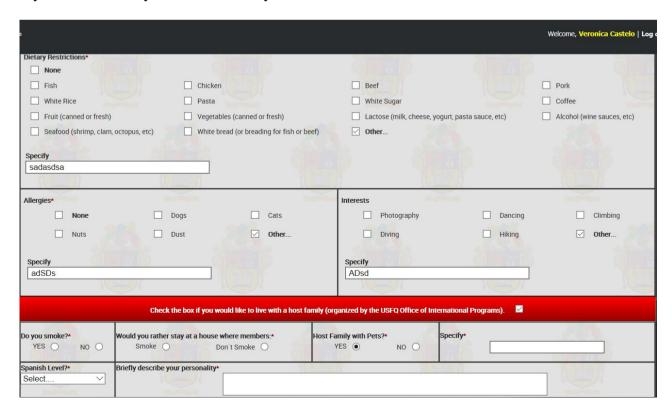
In the "Type of Applicant" drop-down menu, choose <u>Exchange</u> if your home university has a reciprocal agreement with USFQ, <u>Independent</u> if there's no agreement between your university and USFQ and you will be paying fees directly to USFQ, or <u>Program</u> if you come through a specific provider/agency.







On the "Health & Housing" page, please indicate your dietary restrictions, allergies and interests. You will need to check off the corresponding box and fill out additional parameters, if you choose to stay with a host family. Click on "Save".

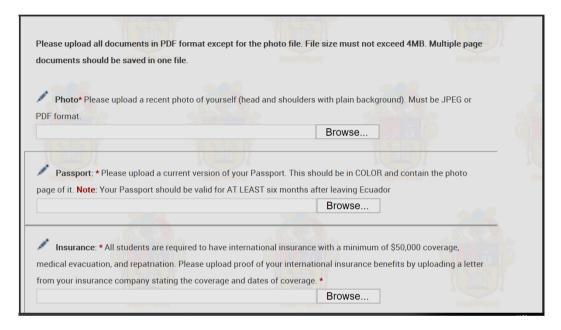


On the "Personal Documents" page you will need to upload—a photograph (just face/passport size), your scanned (not a picture taken with your phone) passport in color (the passport



number and the rest of the information must be clearly visible!) and your scanned proof of insurance (not the Insurance card, it has to be a certificate stating the Insurance Policy the amount of coverage and that it includes emergency evacuation). A scan copy of your yellow fever vaccine certification. Click on "Save". Also, please pay attention to the parameters of the files – PDF with a maximum size of 4MB.

Regarding the proof of insurance section, if it's more convenient for you (partner universities), we can accept a general letter for all of your students stating that all of them are covered with XXX insurance company, for XX amount and that it includes emergency evacuation. This will make the completion of the application easier for your students. You can send the letter to Verónica Castelo (for the Cumbayá campus applications) or to Priscila Baez (for the Galápagos Program applications) and they will upload the letter to each of your students' applications.



On the "Academic Documents" page the following files should be uploaded – an essay and your transcript (official or unofficial).


TOEFL, IELTS scores only if the applicant does not have English as native language. If the student is applying to the Marine track and has the open water certificate and DAN diving insurance, these documents should be uploaded after the student click on the box.



# Universidad San Francisco de Quito



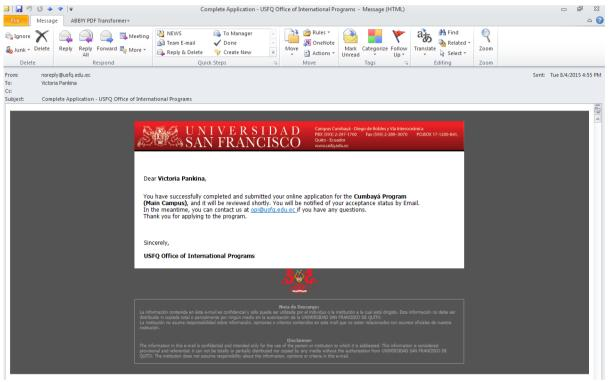
On the last page of the online application, please read carefully the Terms and Conditions and put a tick in the box at the bottom. Click on "Save".



Once the student has all the pages with the green check the "send application" button will appear.



## Universidad San Francisco de Quito



After the application has been filled out completely and you have saved all the changes, you will receive an email confirming that your application has been submitted for further consideration.